VRO SERIES

ROUND TAPERED STEEL POLE



Project:	
Туре:	
Catalog #:	

The VRO Round Tapered Steel poles are built from high strength steel tube and are available side drilled for arm mounted area lighting luminaires or with tenon mounts for flood and post top luminaires. Typical area lighting applications include retail centers, industrial parks, schools and universities, public transit and airports, office buildings and medical facilities. Mounting heights of 15 to 25 feet can be used based on selected luminaire application.

Specifications and Features:

Pole Specifications:

Conforms to ASTM-A 500 Grade B: Minimum Yield Strength of 46,000 PSI. Wall Thickness 11 Gauge (.120").

Textured Architectural Black or Bronze Powdercoat Finish, Baked to Ensure Maximum Paint Adhesion, Hardness and Durability.

Anchor Bolts:

Anchor Bolts are Included, Sized Based on Pole Data Charts for the Selected Pole Size.

Hand Hole:

Cast Iron Reinforced Hand Hole and Cover with Ground Screw.

Base Cover:

Poles are Provided With a Two-Piece Formed Steel Base Cover that is Easily Assembled and Fitted Over Pole Base.

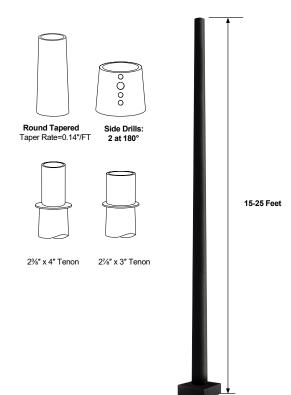
Pole Length:

Poles are Available in Standard Lengths as Shown in the Order Matrix.

Mounting Options:

Standard Length Poles Include Side Drilled 2@180°, UV-Stabilized Polycarbonate Top Cover and Hole Plugs for Unused Drilling Locations.

Poles Can Be Side Drilled for 3@120° For 2@90°, 3@90°, or 4@90°, a PTASUNV (Z, B) Must Be Ordered with P2 Tenon on Pole, Includes Hole Plugs for Unused Drilling Locations.



Order Information

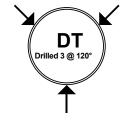
Model	Height/Shaft/Gauge (Pick One)	Color	Pole Top Mounting	Drill Template	Options
Round Steel Pole	15 = 15′, 5.0″ Base x 2.9″ Top, 11 Ga. 20 = 20′, 5.7″ Base x 2.9″ Top, 11 Ga. 25 = 25′, 6.4″ Base x 2.9″ Top, 11 Ga.	B=Black (2)	D2=Drilled 2 Sides at 180° with Plugs (3) (Use for Single & 2 @ 180° Mounting) DT=Drilled 3 Sides at 120° with Plugs (3) P0=Pole Top as 2.9" O.D Tenon (4) P2=Steel 2% x 4"H Tenon (5) P3=Steel 2% x 3"H Tenon (5)	(Leave Blank)=Poles with P0, P2 or P3 Tenon S=Standard Arm/Accessories, For FLEM Arm Mount (6) D=Kitty Hawk Arm KH25 (6) E=Kitty Hawk Arm KH45 (6) C=Custom (Specify)	(Leave Blank)=No Options LAB=Less Anchor Bolts (7) LBC=Less Base Cover (7) PAB=Preship Anchor Bolts (8)

NOTES:

- (1) 20 ft and 25 ft models
- 15 ft and 20 ft models
- (3) Includes black plastic pole cap. Note that PRTS Poles come drilled for both D and E Drill Template option in a single universal pattern
 (4) Pole top may be usesd as tenon mount for fixtures that fit to P3 Tenons.
- (5) Tenon mounted to pole with 2 bolts
- (6) See Arm Template Diagrams for dimensions and fixture series that apply
- (7) All poles include anchor bolts standard, consult dimension table for size based on pole dimensions
- (8) Pole must be ordered to select this option (not available for accessory parts anchor bolt orders)

Pole Top Mounting:





Wind Loading and Dimensional Data:

	Pole Descr	iption			90 N	IPH	100 N	/IPH	110 N	/IPH	120 N	/IPH	130 N	/IPH	140 N	IPH	
					Wall	Max		Max	Structure								
		Base O.D															
Catalog Logi	c Height	(Inches)	(Inches)	(Inches)	(Gauge)	(LBS)	(SQ FT)	(LBS)	(LBS)								
15502911	15'	5.0"	2.9"	11"	17.3	433	14.2	355	11.8	294	10.0	319	8.7	218	7.8	194	103
20572911	20'	5.7"	2.9"	11"	11.9	296	9.8	244	8.0	201	6.8	191	5.8	145	5.0	124	145
25642911	25'	6.4"	2.9"	11"	8.1	203	6.7	167	5.5	137	4.6	115	3.8	96	3.2	79	187

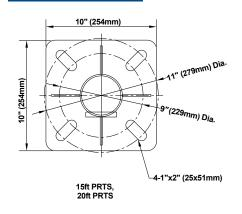
- 1. Maximum EPA (Effective Projected Area) and weight values are based on AASHTO 2009 LTS-5.
- Consult factory on loading criteria for pole top mounted luminaires and/or brackets.
- 3. Variations from sizes above are available upon inquiry at the factory.
- 4. Satisfactory performance of poles is dependent upon the pole being properly attached to a supporting foundation of adequate
- 5. Structure weight is a nominal value which includes the pole shaft and base plate only

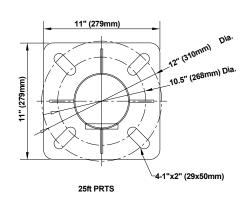
VRO SERIES

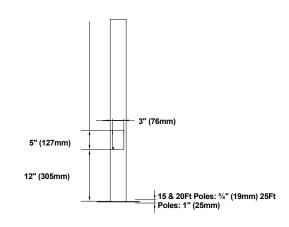
ROUND TAPERED STEEL POLE



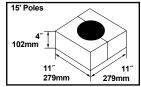
Pole Data:

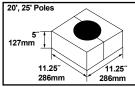






Shaft Base Size	Bolt Circle A	Base Size B	Base Thickness C	Bolt Projection	Anchor Bolt Size
15 Ft, 11 Gauge	9"-11" (229-279mm)	10" (254mm)	3/4"	4"	M20 x 27½"
20 Ft, 11 Gauge	9"-11" (229-279mm)	10" (254mm)	3/4"	4"	M20 x 27½"
25 Ft, 11 Gauge	11"-12" (279-305mm)	11" (279mm)	1"	4"	M22 x 33"





Cast Aluminum Decorative Clamshell Bases

Specifications and Features:

Clamshell Bases:

Die cast alluminum, Stainless Steel Hardware. VRR and VRS include sets of inserts that allow use on 15ft VRO Round Tapered Steel Pole only. Does not fit 20 or 25ft Poles.

Finish:

Textured architectural powdercoat finish, baked to ensure maximum paint adhesion, hardness and durability.

Pole Fit:

Bases are designed to fit poles based on dimensions shown.





Model	Color
VR1=Round Base	B=Black
VR2=Square Base	C=Custom (Consult Factory)

Note: 15 Ft Pole Only